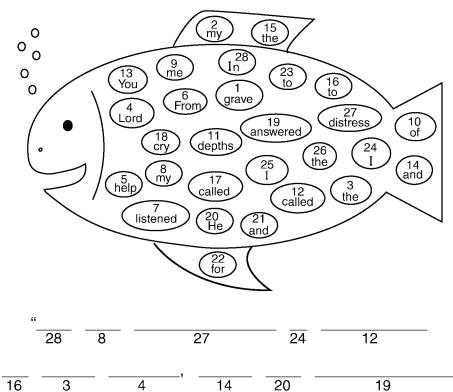
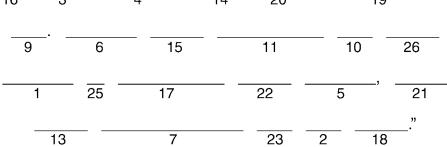


While he was inside the fish, Jonah prayed to the Lord. What did he say?

Match the words with the numbers to fill in the blanks.







Ages 7-	-		Ju	ne 7, 202	0∙Jonah	1:1-17;	2:1, 10
Jonah and the Big Fish							1)
The Lord spoke to Jonah. What did God say?							
	Use this chart to find out.						
10 9 8 7	G M T R 1	B D E U 2	S R W K 3	O C V A 4	H I N Y 5	P F A E 6	
" <u> </u>	1,8 4,1	0 1,8	5,10 2,8	3 1,10	1,7 6,7	4,7	1,8
4,9 5,9 1,8 		4,10 6,9 2,9 6,1		5,9 5,8 6,7 4,7		_	5,10
			5,8 3,1 5,7 3,10		5,9 1,8 5,9 1,8 5,9 1,8	_, 	
3,8 5,9 4,	9 3,7	2,8 2,9	5,8 6,	7 3,10	3,10 5,1	0 6,8	3,10

4,9 4,10 1,9 6,7 2,7 6,10 2,10 2,8 6,9 4,10 1,7 6,7 1,9 2,8



A Quarantine-Friendly Camp

July 14-16th

Free! Ages: 2-82

Register Online: fbcdrumheller.com

But Jonah ran away from the Lord. He found a ship, paid the fare, and went aboard. What happened next?

Fill in the missing words from the list below. Then match each statement with the picture that shows it.						
sea	ship	throw	captain			
days	wind	asleep	swallow			
deck	break	Hebrew	worship			
fish	Jonah	inside	overboard			
pick	storm	nights	responsible			

1. The Lord sent a great \_\_\_\_\_d, and such a

violent \_\_\_\_\_ arose that the \_\_\_\_\_


threatened to up.

2. \_\_\_\_ had fallen \_\_\_\_ \_\_

below \_\_\_\_\_ *C* \_\_\_. The \_\_\_\_\_\_


#

went to him and said, "How can you sleep?"



#

3. The sailors thought Jonah was




#

God heard Jonah's prayer.

Connect the dots. 1 2 3 4 5 6 7 8 9 10 11 12 13 14 15 16



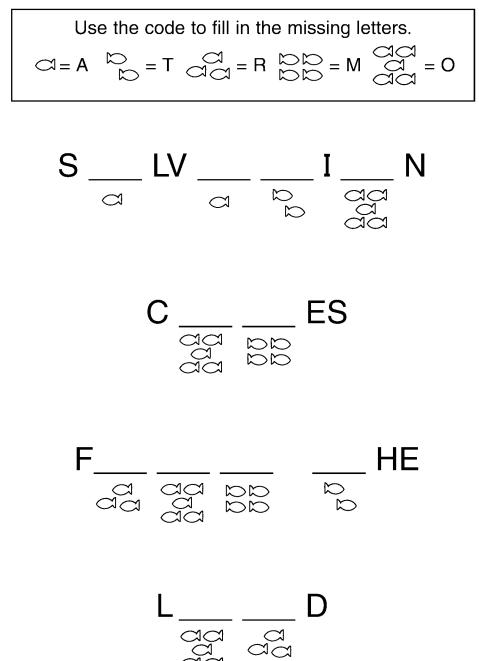


© 2020 CRI • PO Box 9290, Canton, OH 44711 • www.ChildrensBulletins.com

When a storm threatened his ship, Jonah had the sailors throw him overboard.

Match the pictures.

God sent a big fish to swallow Jonah. From inside the fish, Jonah prayed to God.









- Day 1: Pray for your family members by name.
- Day 2: Thank God for something that made you smile today.
- Day 3: Pray for the pastors at your church.
- Day 4: Pray for your neighbors.
- Day 5: Pray for someone who looks different than you.
- Day 6: Pray through the Lord's Prayer in Matthew 6:9-13.
- Day 7: Tell God something that is bothering you.
- Day 8: Pray for your neighbors.
- Day 9: Pray for the teachers and staff at your school.

Day 10: Read Psalm 19:14. Ask God to help you have thoughts and words that please Him.

Day 11: Tell God about some of the hopes and dreams you have.

Day 12: Pray for people who don't know God.

- Day 13: Ask God to bless one of your family members today.
- Day 14: Thank God for your pets or animals that you love.

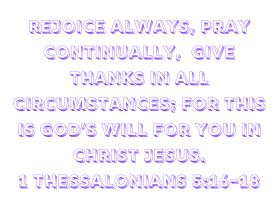
Day 15: Pray for someone who has hurt your feelings lately.


- Day 16: Read Romans 15:13 and turn it into a prayer for your family.
- Day 17: Thank God for providing forgiveness for your sins.
- Day 18: Pray for someone whose name starts with an S.
- Day 19: Tell God 10 things you love about your family.


Day 20: Ask God to help you be aware of His presence today.

- Day 21: Go outside and thank God for His beautiful creation.
- Day 22: Pray together with your family today.

Day 23: Pray for someone who is sick and needs healing.

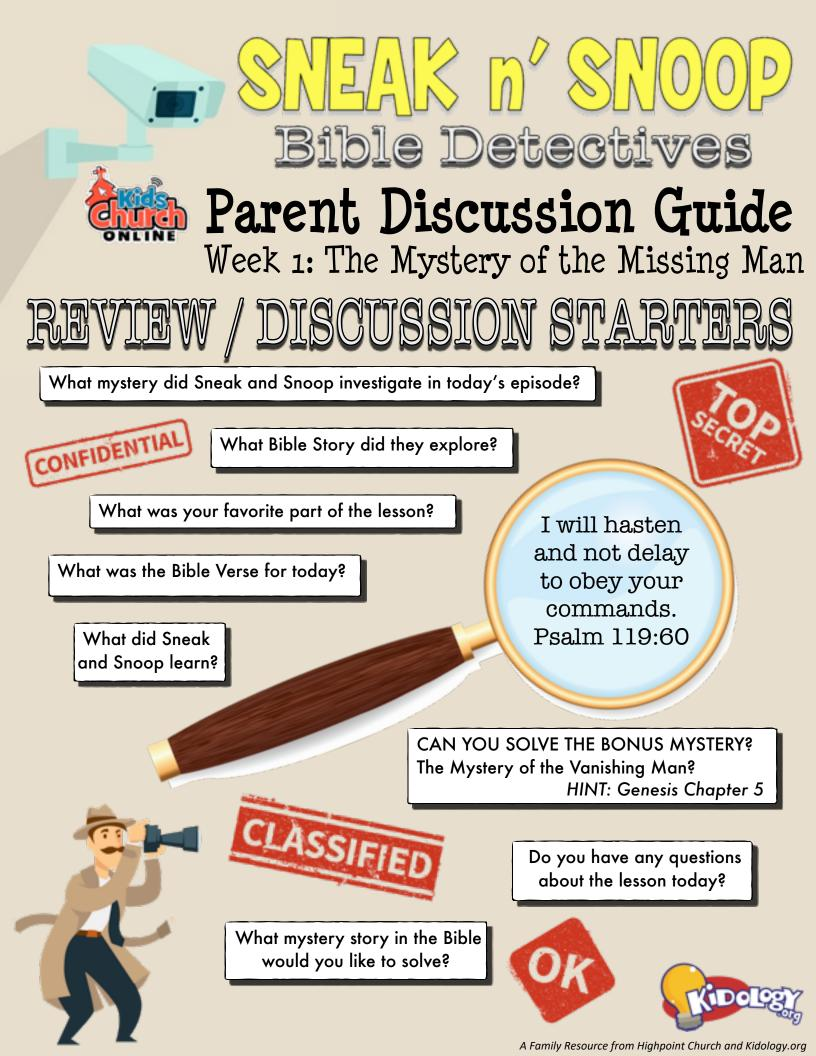






- 28-
- Day 24: Ask God how you can share His love with others today.
- Day 25: Pray for your friends.
- Day 26: Pray for your grandparents.
- Day 27: Ask God to help you follow His plan for your life.
- Day 28: Thank God for something good that has happened recently.
- Day 29: Pray for the people who make your meals today.
- Day 30: Praise God for who He is.
- Day 31: Thank God for something that He has taught you lately.







- Pick a discussion starter. You have all month, so just one will do. Run out? Make some up that fit the theme of the month! (Oh! And turn off those devices! Live chat means just talking.)
- What tasks do you enjoy so much that working hard at them is easy?
- What tasks do you NOT enjoy so it takes effort to stick with them?
- What helps motivate you to stick with something hard?
- What tasks do you avoid doing?
- Is there something you've been putting off that you really should do?
- How does it feel when you finish something that was hard to do?

## GOO fy Came

## Name of the Game: Name It and Claim It! Needed: Slips of Paper, Pens/Pencils

What you do: Give everyone three slips of paper. On each slip, each person writes a simple noun (such as car, apple, or tree - keep them simple). Mix the slips in a pile in the center of the table. Then everyone draws three slips (If you draw one of your own, put it back and draw another.) Players take turns looking at one slip of paper and trying to get everyone else to guess the word with hand motions only. Whoever guesses the word wins that slip. They named it and claimed it! Go around the circle until all the slips have been guessed. The person who claimed the most slips wins!

## Doing Your Best Monthly Motto: I can Do This!

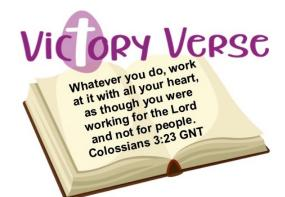
Think about It

"Good Enough" is a phrase that gets said way too much! When we don't enjoy doing something we do just enough to get by, if not a little less. Sometimes a task doesn't seem that important. Do we really need to do a great job? In truth, it may not be that important in the overall scheme of life. But what is important is our attitude and work ethic. That is what God is looking at. God wants us to do our best. Why? Because when we do our best in little things, He knows He can trust us with bigger things! God is watching to see if we are a faithful worker and if we are, He will entrust us with things of greater and greater importance as time goes on. It may be mowing the lawn or washing dishes right now – but in the future the perseverance we practiced there will be needed for much more important tasks that will have a great impact on the world! So, make those lawn lines straight and those dishes sparkle!

## Double Darcya! The family challenge!

Are you up for the challenge? Determine as a family what the reward will be if you complete the challenge!

**YOUR CHALLENGE:** Procrastination! Why do today what can be put off until tomorrow? There is probably a project around the house that has been put off for a while. It's daunting. Overwhelming. It'll be hard work. Why do it this month when you can do it next month? (Or the month after?) I dare you to do it THIS MONTH! As a family, choose a project you've been putting off and decide to finally get it done. But also plan a reward to celebrate when you get it completed so you'll have something to look forward to. You can do it! Roll up your sleeves and give it your all! You've got this!



As a family, memorize the Victory Verse this month. Make it your goal this month to work extra hard to do your best no matter what you are doing. The Victory Verse this month gives the secret to how to step up your effort!



Here are some super Bible verses you may want to dig into this month as you explore why it's important to do our best at whatever we do! God isn't looking for wimps, He rewards hard workers!

1 Corinthians 15:58	Philippians 2:5-7
Proverbs 12:14	🔎 Romans 12:6-8
1 Thessalonians 4:11-12	🔎 Acts 20:24



Here's an idea! "Whistle while you work!" Perhaps you've heard this classic tune or even whistled it yourself. The principle behind it is that you can make hard work easier if you find a way to make the work fun. If there is a task you don't enjoy, think of a way to make it more fun or enjoyable. Maybe listen to music while you work at it. Time yourself so you'll work faster and promise yourself a reward if you finish in a timely manner. Hard work is a part of life, but we can make even the toughest job more enjoyable when we put some effort into making it as enjoyable as possible. Sometimes it's a matter of choosing the right time of day to tackle it or inviting a friend to join us so we aren't working alone. Discover what motivates and encourages you and even the hardest job can become more enjoyable. Nothing beats the satisfaction of a job well done, and when you do your best, you'll feel even better!

Written by Karl Bastian. Published by Kidology.org

Table Talker visit Kidology.org/tabletalker For complete instructions on how to use this end over this flap. Fold along this line and tape the opposite